Grammar

is a three-part grammar series ideal for beginning to lower-intermediate English learners. Grammar Picnic helps young learners build the solid foundation of English grammar necessary today. By using progressively challenging exercises and captivating illustrations, Grammar Picnic engrains fundamental English grammar while being a fun learning tool. In addition, Grammar Picnic's design and organizational layout make teaching, learning, and reference as efficient as possible.

#### **Key Features**


- 20 units and 5 review tests
- Simple and comprehensive grammar lessons and exercises
- A wide variety of learner-centered exercises
- Step-by-step learning process
- Colorful illustrations stimulate young learners
- Fun comic strips that help students utilize grammar rules in real-life contexts
- Enhancement of reading and writing skills
- Inclusion of 20 sets of online unit tests
- CD-ROM including additional practice and fun activities

#### **Component**


Student book with workbook and CD-ROM



- Additional worksheets (1 page per unit)
- Midterm and final tests
- Answer keys
- Sample lesson plan
- Daily and monthly lesson plans



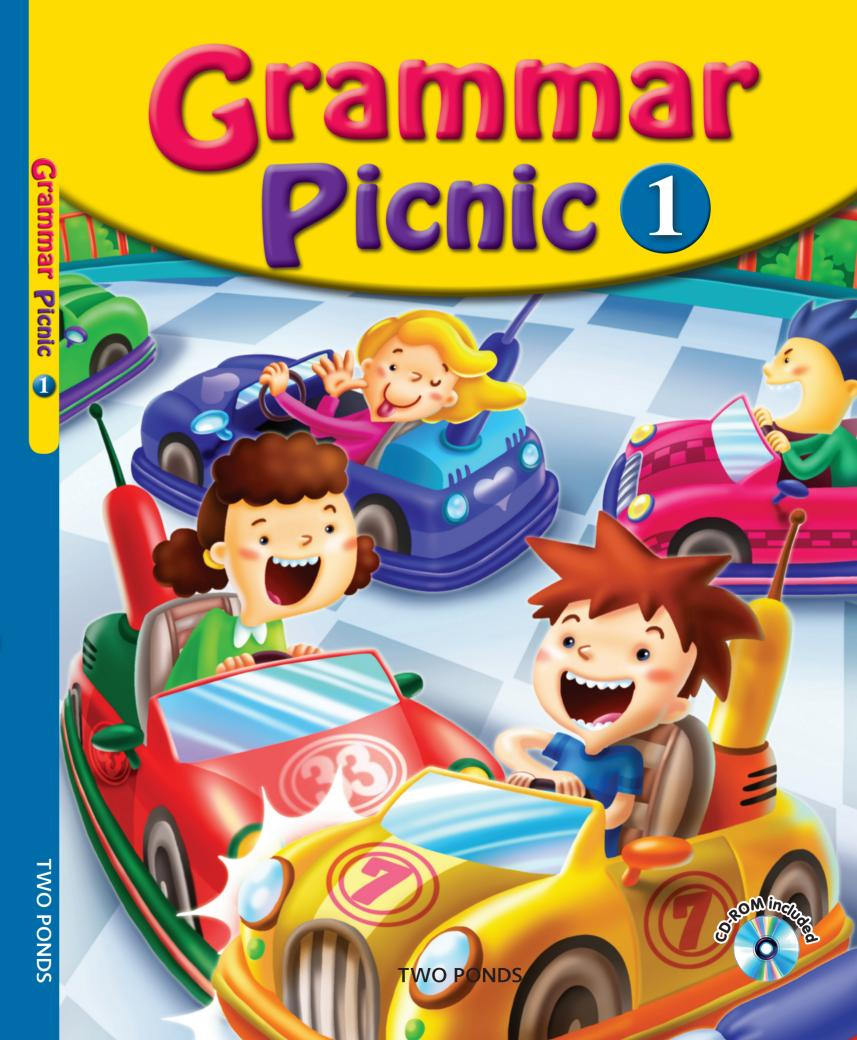




₩ 13,000



**TWO PONDS** 





Authors: Blair Seo, Jayoung Han

Editors: Paula Cho, Jenny Cho, Richard Ahn, Cliff Lee

**Design**: Design maru

Website: www.twoponds.co.kr

#### First Published October, 2011

Copyright © TWOPONDS Co., Ltd.

All rights reserved. No part of this publication may be reproduced, stored in a retrieval system, or transmitted in any form or by any means, electronic, mechanical, photocopying, recording, or otherwise, without the prior written permission of the copyright holder.

ISBN: 978-89-539-3634-8 68740

#### **Photo Credits**

All photos are courtesy of Shutterstock Royalty-Free Collection.



#### · Unit Lesson

Each intensive grammar unit begins with a simple chart that demonstrates the grammar point students need to grasp before doing the exercises. Each chart is simple, compact, and easy to follow.



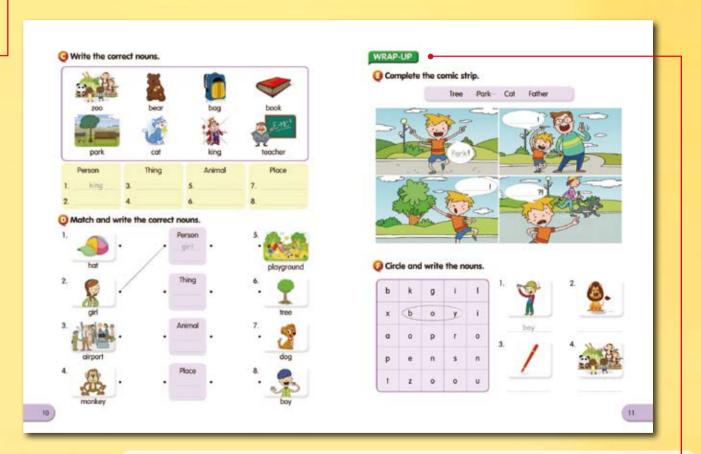


#### Warm-Up

Warm-Up exercises make sure students understand the grammar point of each unit before proceeding to more involved exercises. If students are having a hard time with this section, it may be necessary to review the preceding lesson. Students also have numerous opportunities to learn new words by associating words and imagery.

#### **Practice**

Various exercises provide students with a progressive approach to using the grammar rules that are presented in the units. A plethora of engaging images and meaningful activities are designed to motivate the students and engrain basic English grammar rules.



#### Wrap-Up •

Comic strip based exercises help students apply grammar rules in real-life scenarios. Each comic strip makes studying fun for students and helps students think and learn effectively.

A final exercise closes each unit by confirming that students have grasped the relevant lesson while also providing additional practice.



# Workbook

The workbook offers additional practice that further strengthens grammar skills. There are two pages of exercises for every unit in the Student Book. The grammar charts are provided as a quick and convenient reference. The workbook is an excellent source of additional exercises that can be used at home or school.



## CD-ROM

The included CD-ROM contains a variety of fun activities that will improve students' understanding of grammar and help them develop existing skills. There are plenty of practice exercises and graps and comic strips. The CD-ROM brings lessons to life and makes

interactive activities like games and comic strips. The CD-ROM brings lessons to life and makes understanding easier.



**Lesson** Each grammar lesson is shown using a clear and simple chart. In addition, students can listen to audio playbacks using simple mouse clicks.



**Practice** Additional practice exercises are presented in an exciting fashion, complete with audio and visual effects.



**Comic Strip** Fun, animated comic strips teach practical English, incite the imagination, and make learning fun.



**Vocabulary** An assortment of vocabulary-based games and exercises help students expand their vocabularies.



Game 1, 2 Flash-animated games provide yet another way for students to learn English grammar while having some fun.

# contents, »






- UNIT 01 Nouns boy / book / dog / park ... 08 UNIT 02 A& an a desk / a crayon / an apple / an egg ... 12 UNIT 03 Plural Nouns bees / cows / foxes / peaches ... 16 UNIT 04 Personal Pronouns I/You/He/She/It/We/They ... 20 Review 1 -- 24
- UNIT 05 Personal Pronoun + be You are a teacher. / We're students. ... 26 UNIT 06 Be + not & Contractions | am not a girl. ... 30 UNIT 07 Yes/No Questions (the Be Verb) Are you a nurse? ... 34 UNIT 08 What/Who Questions What is it? / Who are they? ... 38 Review 2 -- 42
- UNIT 09 Demonstrative Pronouns This is a pencil. / Those aren't pencils. ... 44 UNIT 10 Adjectives They are red shoes. ... 48 UNIT 11 Possessive Adjectives This is my pen. ... 52 UNIT 12 What Questions What is this? / What color are they? ... 56 Review 3 -- 60

- UNIT 13 A, an, & the It's the sun. ... 62 UNIT 14 Prepositions of Place I The ball is on the box. ... 66 UNIT 15 Prepositions of Place I The ball is next to the box. ... 70 UNIT 16 Noun/Pronoun + be She is in the room. ... 74 **Review 4** -- 78
- UNIT 17 Simple Present: like My brothers like computer games. ... 80 UNIT 18 Simple Present: have I have a cat. / He has a cat. ... 84 UNIT 19 Simple Present: Negative I don't have a cat. / I don't like cats. ... 88 UNIT 20 Simple Present: Questions Do you have a bike? / Do you like apples? ... 92 Review 5 - 96





Person	Thing	Animal	Place				
boy	book	dog	park				
girl	pencil	cat	Z00				
father	tree	lion	school				
mother	hat	monkey	airport				
teacher	bag	bear	bank				

#### WARM-UP

# (A) Circle the correct answers.

1. Person









2. Thing









3. Animal









4. Place









#### PRACTICE

#### (B) Write the correct nouns.

#### Person

boy girl father mother









boy

2.

3.

#### Thing

book pen tree hat







6.



8.

#### Animal

dog cat lion monkey











9.

10.

11.

7.

12.

#### Place

park Z00 school airport









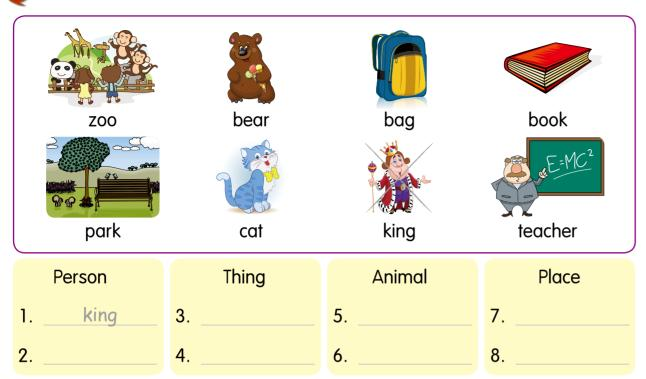
13.

14.

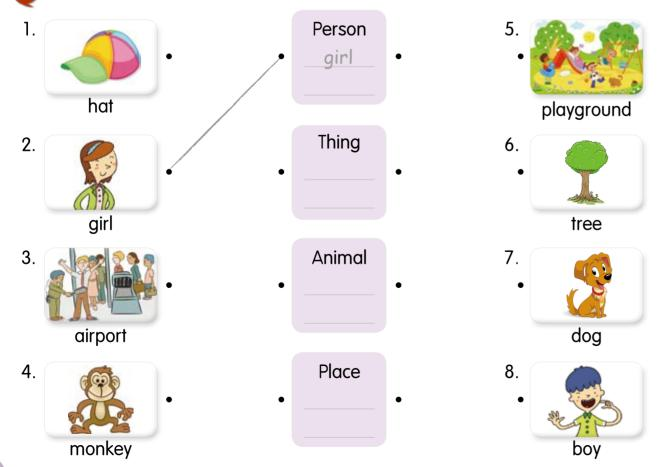
15.

16.

#### Write the correct nouns.




#### Match and write the correct nouns.



#### WRAP-UP

**(3)** Complete the comic strip.



# **(**) Circle and write the nouns.

b	k	g	i	I	1.	2.
х	b	0	у	i		
а	0	р	r	0	boy 3.	4.
р	е	n	S	n		
t	Z	0	0	U		



	Consonants											۷٥	)We	els											
b	С	d	f	g	h	i	k	1	m	n	р	q	r	S	t	٧	w	х	у	z	а	е	i	0	U

A + Consor	nant Sound	An + Vowel Sound			
a	bee		apple		
	desk		egg		
	crayon	an	igloo		
	pencil	<b>3.1.1</b>	orange		
	king		umbrella		

#### WARM-UP

# (A) Circle the correct answers.



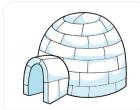
a egg

an egg



a desk an desk

3.



a igloo an igloo



a crayon an crayon

5.



a umbrella an umbrella



a pencil an pencil

# PRACTICE

# B Write a or an.



a king



\_\_ pencil

3.



\_\_\_\_jet



\_\_\_\_ umpire

5.



ostrich

6.

2.





ant



an igloo

9.



queen

10.

12.



ball

11.



eraser



\_\_\_ apple

13.



tomato

14.

desk

15.

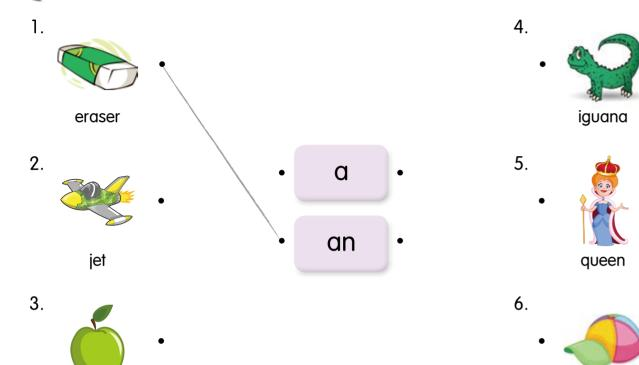


\_\_\_\_ orange

16.

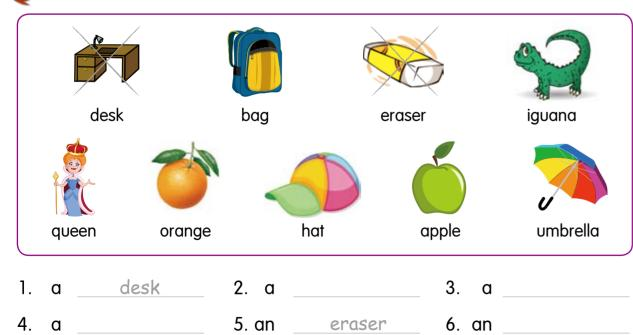
umbrella

## **(G)** Match the nouns to *a* or *an*.



#### D Fill in the blanks.

apple




9. an

8. an

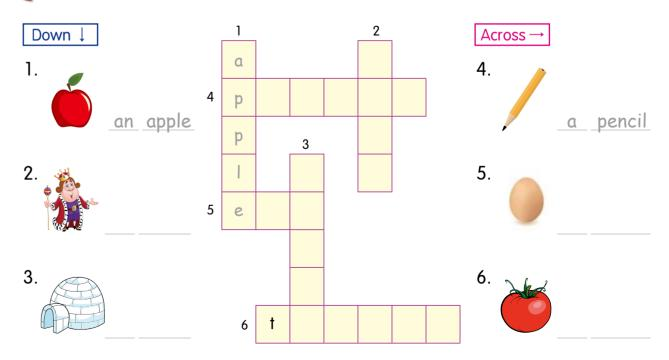
hat

#### WRAP-UP

(3) Complete the comic strip.



## **(**) Complete the puzzle and write.



7. an



	-5		-es				
bee	\$	bee <b>s</b>	peach	5	pea <mark>ches</mark>		
cow	\$	cows	dish	\$	dish <b>es</b>		
melon	\$	melon <b>s</b>	fox	\$	foxes		
sock	$\leq$	sock <b>s</b>	kiss	\$	ki <b>sses</b>		

#### WARM-UP

#### (A) Circle the correct answers.



bee / bees



watchs / watches



cows / cowes



melon / melons

16



socks / sockes




foxs / foxes

# PRACTICE

## (B) Write the correct plurals.



dishes dish



orange




peach



dress



cookie



banana



doll

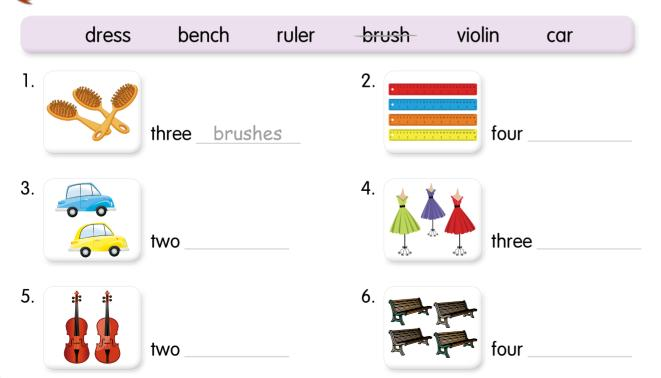


17

#### **(**) Write plurals and match.



#### D Fill in the blanks.



#### WRAP-UP

(3) Complete the comic strip.



(i) Write things to buy.



18